

Exact12, 4xM12, 4-pole, cap, plug. screw term. self wireable, NPN-LED

4-way, 4-pole Form NPN Screw plug-in terminals

Image



Vicarious picture

Approvals



| Contact layout | |
|---------------------------------------|--|
| Contact 1 | (+) |
| Contact 3 | (-) |
| Contact 4 | (N/O)/(S1) |
| Contact 5 | (Earth) |
| LED display | LED (green): Power LED (yellow): signal (S1) |
| Technical Data | |
| Operating voltage | 24 V DC |
| Operating current per contact (40 °C) | max. 4 A |
| Connection | Screw plug-in terminals max. 1.5 mm² (AWG 16) |
| Total current | max. 8 A |
| Housing | Plastic, flame retardant |
| Protection | IP65 and IP67 when plugged and screwed down (EN 60529) |
| Temperature range | -20+60 °C |
| Technical data M12 port | |
| Locking of ports | Screw thread M12 × 1 mm |

INTERNET-DATASHEET of Art.-No. 8000-84451-0000000



stay connected

| Commercial data | | |
|-----------------------|----------|--|
| Net weight | 153 | |
| Net weight | 153 | |
| Weight unit | gram | |
| Basic unit | pc. | |
| Customs tariff number | 85369010 | |
| Unit (piece) | 1 | |
| Limited value | 1 | |
| Comments | | |
| | | |

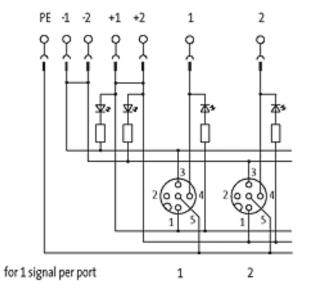
Plastic housings with good resistance against chemicals and oils.

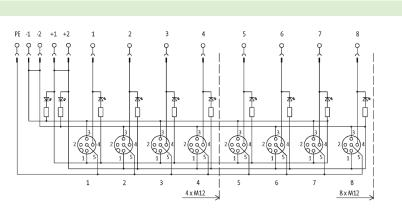
The resistance to aggressive media should be individually tested for your application. Further details on request.

ELEKTRONIK stay connected

M12-Females 4-pole

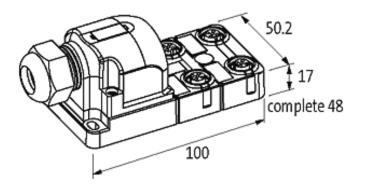






Circuit diagram

Dimension drawing



De-rating curve

